



MAGMATO 300

The recessed orientable floodlighting Macro









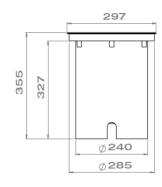












MAGMATO 300

IVIAGIVIATO 300	
Range	Recessed architectural floodlighting
Description	Body in cast aluminium Chisel head 20°: 316L stainless steel with 5 joules IK10 glass Dedicated recessed box Static load capacity: 2500 kg
Dimensions	External diameter: 300mm. Installation: D. 290mm Height: 360mm
Net Weight	7.6 kg
LED characteristics	18 LED: 2200K – 2700K – 3000K – 4000K – 5000K – 6500K (other LED colours upon request) 24 LED: Twin White - RGBW
Optical beam	15° - 30° - 40° - 60° - 12x50 or 18x36 elliptical (other optical beam upon request)
Integrated power supply	350mA - 500mA
LED power	350mA: 15W (12 LED) – 22W (18 LED) – 36W (24 LED) 500mA: 33W (18 LED) 700mA: 40W (18 LED)
Connection	Delivered with 1m standard cable (more length upon request) Direct connection: 230V
Use limitations	The product must be installed into a ventilated area. Any use with an ambient temperature higher than the specified ambient temperature (Ta) would lead to a more rapid mortality of the product and the withdrawal of our guarantees. The drivers, if not delivered by LOuss, must be approved before use.
Warranty	Life span: L80B10 at 50,000 hours (80% remaining flux) at 25°C ambient temperature. 3-year parts and labour warranty. The warranty does not apply to products that have been opened, modified or repaired and does not cover the effects of a wrong connection, careless, abusive handling, overvoltage, lighting injury, as well as the normal wear of the product. All products are electrically tested and received a functional burn-in.

All the connections have to be made before powering up, otherwise the luminaires could be seriously damaged.

Wuss

Last update: 07/02/2019

Firalux & LOuss brands

SARL, Capital 40 000€ RCS DIJON B 503 367 245 TVA/VAT n°: FR24 503 367 245 APE 4676Z Tel.: +33 380 48 65 68 contact@louss.fr www.louss.fr Best group Siège social / Head Office PA Les Terres d'Or Route de Saint Philibert 21220 Gevrey Chambertin - FRANCE

Installation - Safety:

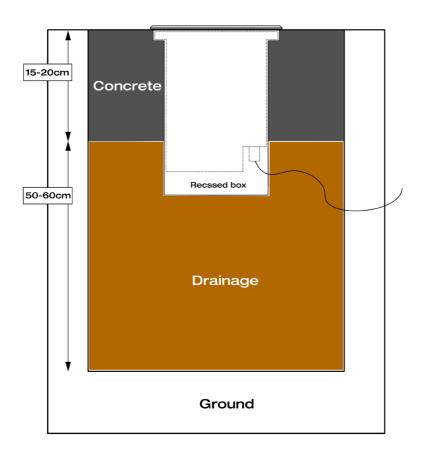


It is imperative to plan a drainage of the gravel during the installation of the Magmato 200.

Plan a bigger recess than the diameter of the delivered recessed box.

Avoid installing the product in a hollow space or in a possible flooded area.

Be careful of not putting something on the recessed spot glass like a bench or chairs, etc.



Maintenance:

The access to the LED source and to the driver is made by unscrewing the front face.

During the dismantling, pay special attention to the glass and the joint. These two parts must be correctly and properly repositioned to make sure the device is waterproof.

Do not use tools such as screwdrivers to open the glass in order to avoid any pinching which might damage the joint.

Let the device functioning a few minutes before closing it. The generated heat will help to evaporate any moisture and will avoid the storage of mist under the glass.

Driver's access in case of maintenance: the 230V 2P+T cable as well as the DMX In and DMX Out cables are connected on the driver on spring terminal.

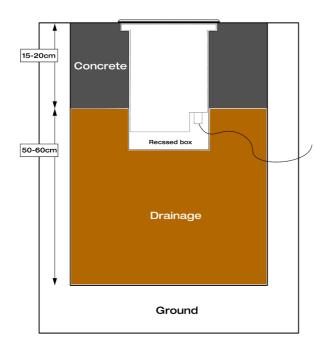
Wuss

Last update: 08/02/2022 Firalux & LOuss brands



DMX lighting system connection:

DMX cabling must be carried out with great care. DMX is a serial data protocol and a daisy chain topology should be used. The DMX cable must be connected to the main connection into waterproof boxes.



230V+DMX hybrid cable:

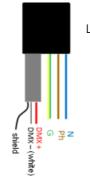
Brown: Phase Blue: Neutral

Yellow-green: Ground Integrated shielded cable:

Red DMX + White DMX -

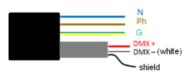
Shield

Daisy chain topology:



Luminaire's DMX cable

DMX cable



The wires are connected by colours:

All 3 blue wires together All 3 brown wires together All 3 yellow-green wires together All 3 red wires together All 3 white wires together All 3 shields together DMX cable



Wuss

Last update: 08/02/2022

Tel.: +33 380 48 65 68

Firalux & LOuss brands